

South Central Community
Action Partnership
Established 1967
War on Poverty

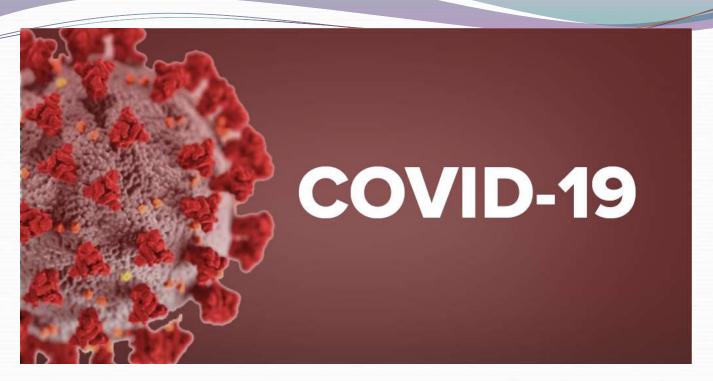


Private 501(c)3 Non-Profit Serving the Counties of; Blaine, Camas, Cassia, Gooding, Jerome, Lincoln, Minidoka & Twin Falls



MISSION STATEMENT

To provide a wide range of services in an effort to help improve the quality of life for people with an economic disadvantage



Coronavirus caused major disruption to SCCAP service capability with our programs in 2020 and even today has challenges SCCAP was prepared to meet our client needs, but required us to deliver services in a much different method; including many COVID-19 protection measures for safety of our staff and clients social distancing, mask, plexi-glass, temp testing, curbside pickup, reentry protocols to homes

SCCAP's Five Core Programs 96% Federally Funded 4% Private/Donations

Emergency Services/Family Stability
Energy Conservation/Weatherization
Food Distribution
Heat Bill Assistance
Housing

100% of Donations/ Non Federal Cash are applied where directed by Donor ie.. Food \$0 used for Administration Cost

Programs Operated by SCCAP

- Homeless Prevention Program- Rent/Mortgage
- Case Management/Referrals
- Heat Bill/Utility Assistance (LIHEAP)
- School Supply's & Continuing Education
- Family Development
- Financial Management/Debt Reduction
- Transportation/Medical Appointments
- Emergency Food Assistance (USDA TEFAP)
- SOAR Access to Social Security & Disability
- Self Help Housing
- Weatherization/Energy Conservation

Partnerships



- SCCAP works closely with over 25 faith based organizations, 90+ private service providers & public county offices within our 8 county region
- We depend upon our community support, in order to stretch our resources & ability to benefit more individuals & families
- Civic Organizations, United Way, Idaho Power, Local Banks & Businesses, County Support & Grants
 - Community Food Drives & Private Donations

Three Major Areas of SCCAP Needs Assessment

Food Insecurity
&
Heat Bill/Utility Assist.
&
Affordable Housing

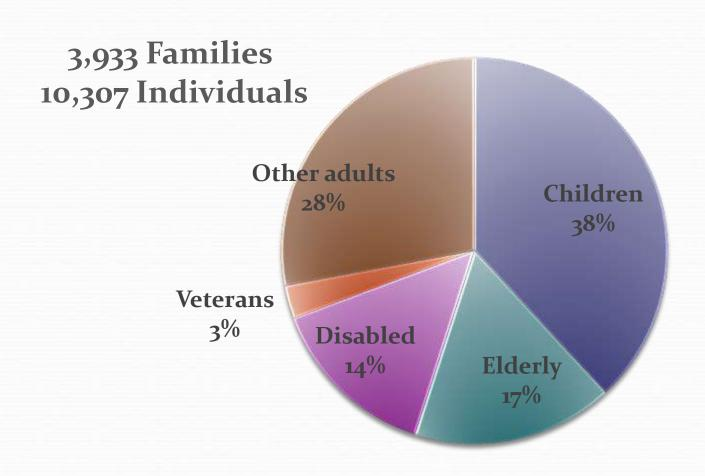
2021 Needs Assessment in process

SCCAP's 2020 Annual Eight County Report

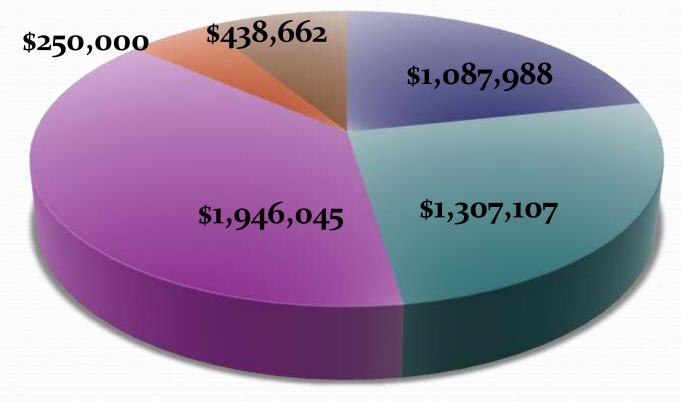
3,933 Families & 10,307 Individuals + LIHEAP Households 1,734 Elderly/ 1,472 Disabled/ 318 Veterans 4,257 Families/Rent Assistance/Homeless/at Risk Homeless 1.478 million lbs. of Food Distributed/39,038 Food Boxes (10 Food Pantries/ 2 Soup Kitchens 2 Shelters) 6 homes built USDA/RD Self Help Housing/started 8 more 55 Homes received home energy efficiency improvements 3,314 Households received LIHEAP Heat Bill Assistance 482 Households received Emergency Utility Assistance

Total Assistance \$5,029,802

Who did we serve in the Magic Valley?



\$5,029,802 in Program Services



- Energy Improvements
- Food
- Other services

- Utility Assistance
- SH Housing

2020 Empty Bowls







2020 \$ 17,618 2021 \$ 24,129

COVID -19 Effects on Events

2020 ~ NO Event Held

McCash for Kids (school supplies)

Bish's Trick or Treat Street
Halloween @ CSI



2021 McCash for Kids \$5,365.00



60 Hours to Fight Hunger



2020-2072 Turkeys vs. 2019-1500 Turkeys

With the year 2020 coming to a close, It created many challenges for SCCAP staff providing services for economically disadvantaged families in the Magic Valley, but through your Board leadership and direction, SCCAP was able to meet those challenges and we continue to today Helping People. Changing Lives!

Thank Tou

